



EV®L-X PROCONTROLLER

START GUIDE

Microsoft, Xbox "Sphere" Design, the Xbox, Xbox Series X, Xbox Series S, Xbox Series X|S, Xbox One and Windows 10/11 are trademarks of the Microsoft group of companies. All other trademarks are the property of their respective owners.

Actual product may differ from illustrations.

© 2023 NACON Made in China




Thank you for purchasing this NACON® product.

This product has been designed to enhance your gaming experience. Please keep this user manual in a safe place for future reference.

I Package contents







1 Warranty & Compliance insert

I Product specifications

Wired controller for the Xbox console.

3.5mm audio jack socket.

Detachable USB-C to USB-A 3m cable.

Compatible with Xbox console and PC.

Weight: 220g.

Height x width x depth: 154 x 97 x 48 mm.

Cable length: 3 m approx.

Input/Output 5V DC === 500mA : DC power supply.

I Controller elements



- 1 USB-C Cable
- 2 Status LED
- 3 MENU button
- 4 Right bumper RB
- 5 A/B/X/Yaction buttons
- 6 38° Right analog stick with digital button
- 7 3.5 mm audio jack socket
- 8 D-pad
- 9 SHARE button
- 10 XBOX button
- 11 38° Left analog stick with digital button
- 12 Left bumper LB
- 13 VIEW button
- 14 Rear Right trigger RT
- 15 Rear Left trigger LT
- 16 Left shortcut
- 17 Multi-function button
- **18** Right shortcut



I How to use this controller on Xbox

Connect the USB cable to an unused port on your Xbox console. Take care not to touch the sticks or triggers when switching on the controller. If your console is off, press the Xbox button on your controller to turn on the console or press the X button on your Xbox.

Once the status LED (no. 2) is solid White. You're ready to play! The controller will switch off as soon as the USB cable is unplugged.

NOTE: from time to time we may update the software, of our products, to enhance the gaming experience. Please check our website www.nacongaming.com regularly for any updates.

I How to use this controller on PC

The Evol-X PRO controller is a Plug-n-Play device. The necessary driver software will be automatically installed when the controller is first connected to your computer. Here is the detailed procedure to follow:

- Turn on your computer, wait for it to start, and go to your Windows desktop.
- Find an unused USB port on your PC and plug the USB cable of your Evol-X PRO controller into it.
- Windows will detect the new device and, after a few seconds, start installing the appropriate drivers. The process will be indicated by a small icon in the task bar.
- The installation takes more or less time depending on the speed of your system.
 At the end of the process, the following message will appear: «You can now use your Evol-X PRO. »

I How to change the LED effects

The controller includes 20 preset light effects and to switch between them you just have to do a short press on the multifunction button.

Keep pressing the button to cycle through the different effects. When you find the one you want stop pressing the button. Note that when you reach the end of the LED effects the LEDs will turn off. Just press the button again to turn them back on.

I How to map the shortcuts

Press and hold the multi-function button for 3 seconds.

The status LFD will flash.

Then press the shortcut button that you want to map, followed by the button that you want to assign to that shortcut.

Repeat the process for each shortcut.

To reset the mapping on the shortcut double press it.

To finish the mapping, press and hold the multi-function button for 3 seconds.

Recycling

This symbol on the product or on its packaging indicates that this product shall not be treated as household waste. Instead it should be taken to an applicable collection point for the recycling of electrical and electronic equipment. By ensuring that this

equipment is disposed of correctly you will help prevent potential negative consequences for the environment and human health, which could otherwise be caused by inappropriate waste handling of this product. The recycling of materials will help to conserve natural resources. For more information please contact your local council or waste disposal service EU. UK and Turkev only.

Turkey

AEEE Yönetmeliğine Uygundur.

If you require further information about this legislation please click on the link http://www.tukcev.org.tr/assets/yonetmelikler/AEEEYonetmeligi.pdf

I Important precautions

- 1. This product is designed for indoor use only. Do not expose it to direct sunlight or bad weather.
- 2. Do not expose the product to splashes, rain, drips or moisture. Do not immerse it in a liquid.
- 3. Do not expose to dust, high levels of humidity, extreme temperatures or mechanical shocks.
- 4. Do not use and do not open if the equipment is damaged. Do not attempt to repair it.
- 5. When cleaning the outside, only use a soft, clean and damp cloth. Detergents can damage the finish and get inside the product.
- 6. Do not carry the product while holding it by the cable.
- 7. This product is not designed for people (including children) suffering from a physical, sensory or mental disability, or for users without the necessary and relevant experience or knowledge (unless they have been given advice and instructions on how to use the device from a person responsible for the user).
- 8. Do not leave the product unattended, do not leave this product within the reach of children. Not suitable for children under 7 (the cable can get wrapped around the neck).
- 9. This product shall not be connected to power supply source exceeding 15W. rated 5VDC 500mA.
- 10. The maximum operating temperature must not exceed 35°C.

I Ergonomics

Keeping your hand in the same position for a prolonged period of time can result in pain. If this happens repeatedly, please consult your doctor. As a precaution, take a 15-minute break every hour.

Technical support

Email: support@nacongaming.com Website: www.nacongaming.com

Legal Notices

Windows[™] 7/8/10/11 are registered trademarks of Microsoft Corporation.

I EU Declaration of Conformity

Product: XBXEVOL-X PRO Manufacturer: Nacon

Nacon declares that this product is in compliance with the Union harmonisation legislation:

- Directive 2014/30/EU for Electromagnetic Compatibility.
- Directive 2011/65/EU the restriction of the use of certain hazardous substances in electrical and electronic equipment.

The full text, of the EU Declaration of Conformity, is available at the following website: my.nacongaming.com/en-GB/support

I UK Declaration of Conformity

Product: XBXEVOL-X PRO
Manufacturer: Nacon

Nacon declares that this product is in compliance with the United Kingdom legislation:

- · Electromagnetic Compatibility Regulations 2016.
- The restriction of the use of certain hazardous substances in electrical and electronic equipment regulations 2012.

The full text, of the UK Declaration of Conformity, is available at the following website: my.nacongaming.com/en-GB/support

I FCC: Declaration of Conformity

United states

This product complies with Part 15 of the FCC Rules. Operation is subject to the following two conditions: (1) this device may not cause harmful interference, and (2) this device must accept any interference received, including interference that may cause undesired operation.

Warning: Changes or modifications not expressly approved by the party responsible for compliance could void the user's authority to operate the equipment.

Note: This equipment has been tested and found to comply with the limits for a Class B digital device, pursuant to part 15 of the FCC Rules. These limits are designed to provide reasonable protection against harmful interference in a residential installation. This equipment generates, uses and can radiate radio frequency energy and, if not installed and used in accordance with the instructions, may cause harmful interference to radio communications. However, there is no guarantee that interference will not occur in a particular installation. If this equipment does cause harmful interference to radio or television reception, which can be determined by turning the equipment off and on, the user is encouraged to try to correct the interference by one or more of the following measures:

- · Reorient or relocate the receiving antenna.
- Increase the separation between the equipment and receiver.
- Connect the equipment into an outlet on a circuit different from that to which the receiver is connected.
- Consult the dealer or an experienced radio/TV technician for help.
- This equipment complies with FCC radiation exposure limits set forth for an uncontrolled environment.

MANUFACTURER / FABRICANT:

NACON - 396 - 466 Rue de la Voyette, CRT2 - 59273 Fretin, France

DISTRIBUTORS / DISTRIBUTEURS:

Bigben Interactive DEUTSCHLAND GmbHWalter Gropius Str. 28, 50126 Bergheim,
Deutschland

Bigben Interactive Belgium s.a./n.v. Boulevard d'Angleterre 2 / Bte 4

1420 Braine l'Alleud, Belgium Bigben Interactive NEDERLAND b.v.

's-Gravelandseweg 80, 1217 EW Hilversum, Nederland

Nacon Gaming ESPAÑA S.L. Calle Velázquez, 31 3° Dcha, 2800

Calle Velázquez, 31 3° Dcha, 28001 Madrid, España

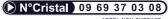
Bigben Interactive ITALIA s.r.l Corso Sempione 221, 20025 Legnano - MI, Italia

Nacon Gaming Inc. 1124 8TH Street, Kirkland, WA 98033 USA

Nacon Pty. Ltd. Level 2/20 Bond Street, Sydney NSW 2000 Australia

SUPPORT .

FRANCE, du lundi au vendredi : 10h00-18h00 ou support.fr@nacongaming.com



APPEL NON SURTAXE

UK, support@nacongaming.com Tel.: +44 08081010970

DEUTSCHLAND, Montag bis Freitag

von 09:00 bis 18:00 Uhr Tel.: 02271-9047997

 $\hbox{Mail: support.de@nacongaming.com}$

BELGIQUE, support.be@nacongaming.com

NEDERLAND, support.nl@nacongaming.com

ESPAÑA, support.es@nacongaming.com Tel.: +34 900993359

ITALIA, support.it@nacongaming.com

Tel.:+39 800172494

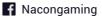
USA/CANADA, support.us@nacongaming.com AUSTRALIA, support.us@nacongaming.com MEXICO, soporte@nacongaming.com

FABRIQUÉ EN CHINE / MADE IN CHINA WWW.NACONGAMING.COM



WWW.NACONGAMING.COM







Licensed for sale in the European Union, United Kingdom, Australia, New Zealand, United States, Canada. Manufactured by Nacon. - Licencié pour Licensed for Sale in the European Union, United Ningdom, Australia, New Zealand, United States, Canada. Manufactured by Nacon. - Licencie pour la vente en Union européenne, Royaume-Uni, Australia, Nouvelle-Zélande, États-Unis, Canada. Fabriqué par Nacon. - Lizencier fûr den Verkauf in der Europäischen Union, Großbritannien, Australien, Neuseeland, den USA und Kanada. Hergestellt von Nacon. - Verkoopvergunning voor de Europese Unie, het Verenigd Koninkrijk, Australië, Nieuw-Zeeland, de Verenigde Staten en Canada. Vervaldg door Nacon. - Autorizzato apar la venta en la Unión Europea, Reino Unido, Australia, Nueva Zelanda, Estados Unidos y Canadá. Fabricado por Nacon. - Autorizzato alla vendita in Unione Europea, Regno Unito, Australia, Nuova Zelanda, Stati Uniti e Canada. Prodotto de Nacon. - Licenciado para endo na União Europeia, Reino Unido, Australia, Nova Zelândia, Estados Unidos, Canadá. Fabricado pela Nacon.

All the trademarks belong to their respective owners. - Toutes les marques citées appartiennent à leurs propriétaires respectifs.

